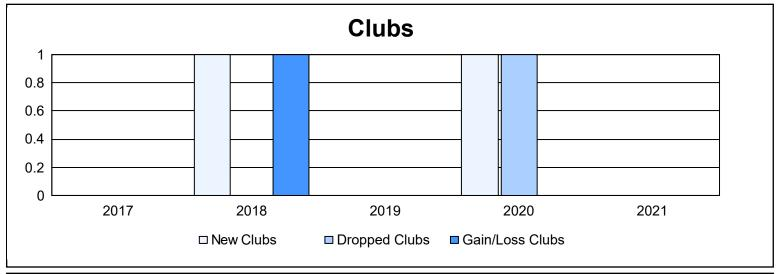
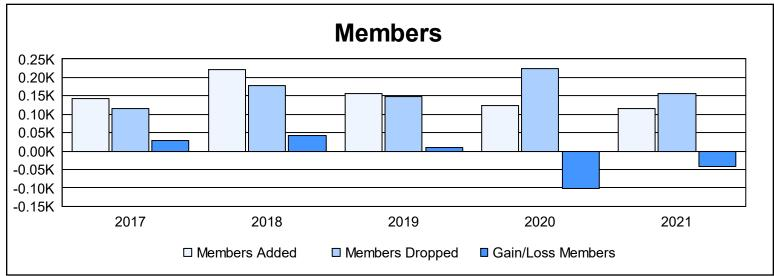
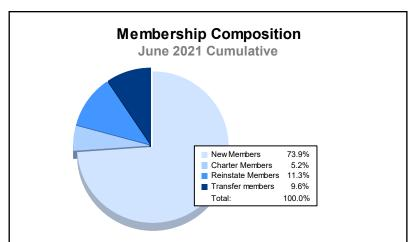
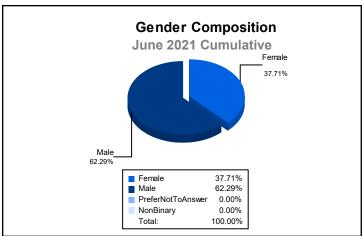
District 22 D As of June 2021 Cumulative

Year	New Clubs	Dropped Clubs	Gain/ Loss Clubs	New Members	Charter Members	Reinstate Members	Transfer Members	Total Member Added	Total Members Dropped	Gain/ Loss Members
2016-2017	0	0	0	136	0	1	6	143	115	28
2017-2018	1	0	1	150	50	6	15	221	178	43
2018-2019	0	0	0	144	0	8	5	157	148	9
2019-2020	1	1	0	78	23	12	10	123	224	-101
2020-2021	0	0	0	85	6	13	11	115	157	-42
Average	0	0	0	119	16	8	9	152	164	-13









MBR0065 Page 2 of 2 11/15/2021 2:31:49AM